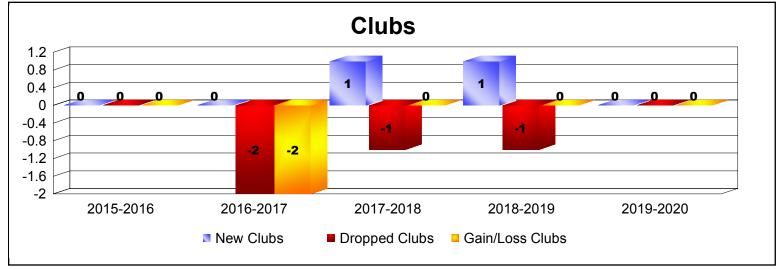
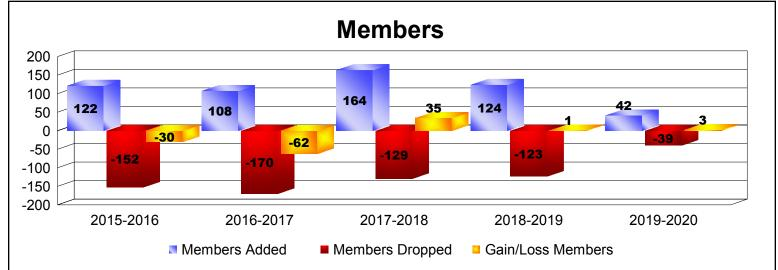
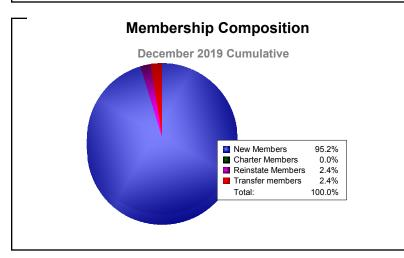
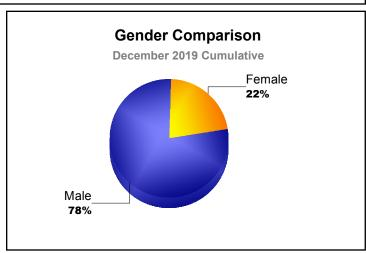
District 9 NE As of December 2019 Cumulative

Year	New Clubs	Dropped Clubs	Gain/ Loss Clubs	New Members	Charter Members	Reinstate Members	Transfer Members	Total Member Added	Total Members Dropped	Gain/ Loss Members
2015-2016	0	0	0	113	1	3	5	122	-152	-30
2016-2017	0	-2	-2	102	0	4	2	108	-170	-62
2017-2018	1	-1	0	126	26	7	5	164	-129	35
2018-2019	1	-1	0	91	26	6	1	124	-123	1
2019-2020	0	0	0	40	0	1	1	42	-39	3
Average	0	-1	0	94	11	4	3	112	-123	-11









MBR0065 Page 1 of 1 1/6/2020 4:33:48AM